# Instructions for Use: Beach Chair Head Restraint

## **BEFORE USING PRODUCT, READ THE FOLLOWING INFORMATION THOROUGHLY.**

## DESCRIPTION

The Xodus Medical Beach Chair Head Restraint is a foam based head restraint for use in the Beach Chair position for shoulder arthroscopy surgical procedures.

## INDICATIONS

The Beach Chair Head Restraint is a single use, non-sterile device to be used in surgical procedures.

## **INTENDED PURPOSE AND USER**

This device is intended for use by trained healthcare professionals only to retain a patients head positioning during shoulder arthroscopy surgical procedures.

## CONTRADICTIONS

This device is not designed, sold, or intended for use except as indicated.

## **KNOWLEDGE AND USE**

Professional use requires knowledge of this instruction for use. Device use limited to surgical operating room in a hospital or surgery center.

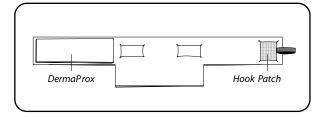
## **CLINICAL BENEFITS**

Provides head restraint and stability during the Beach Chair shoulder arthroscopy surgical procedure.

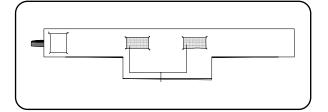
## **Head Restraint**

**Inside Vew** 

(Patient Makes Contact Here)

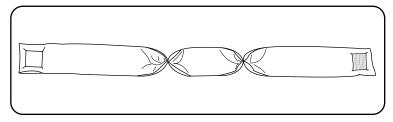


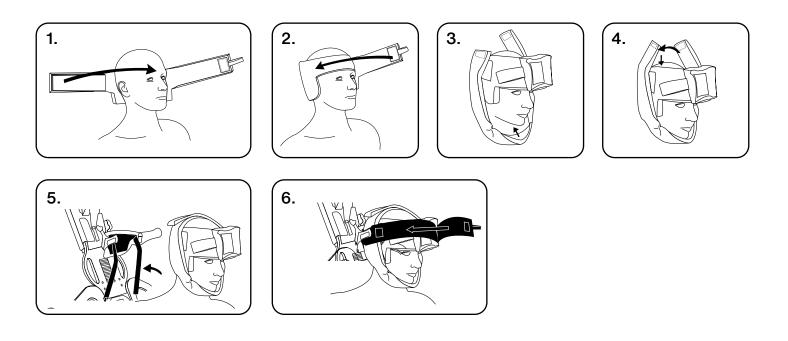
## Head Restraint Outside View (Faces away from Patient)



## **Chin Strap**

(Cups Patient's Chin)





## **PREPARATION AND USE**

- 1. Center the inside of the head restraint on the back of the patient's head. Place the strap with the DermaProx pad over the patient's forehead so that the pad rests against the forehead.
- 2. Place the strap with the hook patch over the strap with the DermaProx pad.
- 3. Place the chin strap over the chin as shown centering the portion of the strap between the two gathers.
- 4. Place side with hook & loop facing away from crown of patient's head then close remaining side of chin strap snugly securing the hook & loop.
- 5. Place patient's head into head assembly of Beach Chair, attaching the hook & loop squares of the head restraint to that of the head assembly.
- 6. Close Beach Chair strap over head restraint, securing the hook & loop of the Beach Chair strap to the head restraint.

#### DISPOSAL

• After use, the Beach Chair Head Restraint should be disposed of in accordance with hospital policy.

## WARNINGS

- Do not over-tighten the Beach Chair Head restraint.
- This device was designed, test and manufactured for single patient use only. Reuse or reprocessing of this device may lead to its failure or subsequent injury.
- Reprocessing of this device may create the risk of contamination and patient infection.
- Do not reuse or reprocess this device.
- After use, the Beach Chair Head Restraint should be disposed of in accordance with hospital policy.
- The Beach Chair Head Restraint should be stored in a clean, dry location at room temperature prior to use. Avoid prolonged exposure to elevated temperatures.
- Please visually inspect for breaches of packaging integrity prior to use. Do not use if damaged, opened or breached.

#### PRECAUTIONS

- The Beach Chair Head Restraint should be used in accordance with the instructions for use and any contraindications, warnings or precautions provided by the manufacturer of the associated instrument.
- Notice to the User and/or patient that any serious incident that has occurred in relation to the device should be
  reported and the competent authority of the Member State in which the user and/or patient is established, as
  well as, Xodus Medical and its Authorized Representative.

#### **TECHNICAL SPECIFICATIONS**

- Materials of manufacture include:
  - » Polyurethane Foam
  - » Nylon
- Shelf Life Indefinite

#### STORAGE, TRANSPORT, AND OPERATIONAL CONDITIONS

Beach Chair Head Restraint should be stored in a clean, dry location at room temperature prior to use. Avoid
prolonged exposure to elevated temperatures.







**XODUS MEDICAL** Making Surgery Safer<sup>™</sup>







Do Not Use If

The Package Is Damaged Or Opened





Emergo Europe Westervoortsedijk 60 6827 AT Amhem The Netherlands

Caution. Consult Accompanying Documents

Medical Device

Consult instructions for use or consult electronic instructions for use

i

m/eifu



Not Made with Natural Rubber Latex





702 Prominence Drive New Kensington, PA 15068, United States xodusmedical.com info@xodusmedical.com Tel: 1+724-337-5500 FDA REGISTERED ISO 13485 CERTIFIED





LITIFUBC001 R4 12/6/2023